

TRANSPORTING SPECIMENS WITHIN THE UNITED STATES

TABLE OF CONTENTS

STEP ONE DANGEROUS GOODS	3
Obtain dangerous goods shipping certification	3
STEP TWO SHIPPING SUPPLIES Order complimentary supplies Our supply difference Popular supplies	4 4 5
STEP THREE TEST ORDERING	<mark>6</mark>
Check the specimen requirements in the test catalog	6
STEP FOUR PACK YOUR SPECIMEN	7
Pack specimens in our color-coded biohazard bags	7
Mayo courier pickup Shipping on your own	8
Contact information	8
STEP FIVE PACKING YOUR BOX	<mark>9</mark>
Include items by temperature types in the correct order	9
STEP SIX EXTERNAL BOX MARKINGS	12
Category B, non-infectious	12
Category A, infectious	13
STEP SEVEN SHIPPING INFO	14
Fill out the shipping label correctly	14

STEP ONE DANGEROUS GOODS TRAINING

OBTAIN DANGEROUS GOODS SHIPPING CERTIFICATION

Per International Air Transport Association (IATA) regulations, a dangerous goods certificate of training is required for any person who causes dangerous goods to be transported by a public carrier.

To obtain <u>Dangerous Goods Shipping certification</u> through Mayo Clinic Laboratories, you must:

- Complete our online course (renewal is required every two years).
- Take the online self-assessment quiz.
- For audit purposes, retain your training records for a minimum of 36 months.

STEP TWO Shipping supplies

ORDER COMPLIMENTARY SUPPLIES

To ensure safe specimen transport, Mayo Clinic Laboratories suggests use of our complimentary collection and shipping supplies. Registered users can access our online supply catalog <u>here</u>.

OUR SUPPLY DIFFERENCE

- Mayo Clinic Laboratories aliquot tubes are pressure-tested. We use "screw-top" tubes to protect from leakage.
- Our boxes are certified and pre-labeled to fulfill the requirements of various regulatory agencies.
- Cool packs are shipped with our refrigerate/ambient mailers.
- NOTE: Dry ice, preferably pellets, for frozen shipments must be purchased locally.

POPULAR **SUPPLIES**





T914 Aliquot tube,5 mL

T068 Urine container



T027 Ambient specimen bags



T229 Refrigerate specimen bags



T121 Frozen specimen bags



T328 Frozen shipping box



T362 Refrigerate/ambient shipping box



T554 Pathology packaging kit

STEP THREE TEST ORDERING

CHECK THE SPECIMEN REQUIREMENTS IN THE TEST CATALOG

Ensure specimens are collected and prepared according to requirements listed in our online test catalog.

TEST ID : BILI3		Order This	Test		
Bilirubin, Serum		($\overline{}$		
OVERVIEW					
SPECIMEN	SPECIMEN TYPE ① Serum				
CLINICAL & INTERPRETIVE	SHIPPING INSTRUCTIONS				
PERFORMANCE	Ship specimen in amber vial to protect from light.				
FEES & CODES	NECESSARY INFORMATION Patient's age and sex are required.		sure specimens are collected and		
SETUP & UPDATES			epared according to requirements red in our online test catalog.		
	Supplies: Amber Frosted Tube, 5 mL (T915) Collection Container/Tube:				
TEST CATALOG	Preferred: Serum gel Acceptable: Red top Submission Container/Tube: Amber vial Specimen Volume: 1 mL				
Search test name O					
ABCDEFG	Collection Instructions:				
HIJKLMN	 Serum gel tubes should be centrifuged within 2 hours of collection. Red-top tubes should be centrifuged, and the serum aliquoted into an amber vial within 2 				
OPQRSTU	hours of collection.				
V W X Y Z #					
	0.25 ml				

0.25 mL

REJECT DUE TO 🕕

Gross hemolysis

SPECIMEN STABILITY INFORMATION ()

Specimen Type	Temperature	Time	Special Container
Serum	Refrigerated (preferred)	24 hours	LIGHT PROTECTED
	Frozen	30 days	LIGHT PROTECTED
	Ambient	6 hours	LIGHT PROTECTED

Reject

6 | UNITED STATES SHIPPING GUIDE

STEP FOUR PACK YOUR SPECIMEN

PACK SPECIMENS IN OUR COLOR-CODED BIOHAZARD BAGS



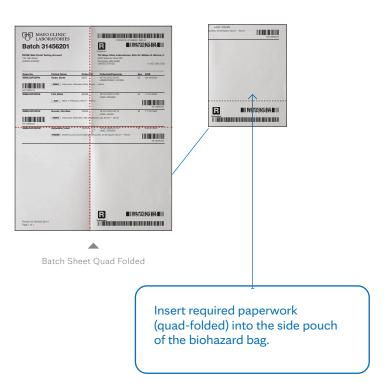
T027 Ambient bag (Orange/White)



T229 Refrigerate bag (Pink)



T121 Frozen bag (Yellow)



PACK YOUR **SPECIMEN**

MAYO COURIER PICKUP

If you have a Mayo-provided* courier service and you have prepared specimens according to the instructions in Specimen Collection and Preparation, your specimens are ready for transport. Place specimens in a dedicated and well-marked area for the courier.

The courier will complete the air waybill, finalize shipping documentation, and attach it to the box.

*FedEx is not a Mayo-provided courier.

This completes the process; Steps 5–7 are not needed.

*Critical ambient specimens must be packaged by client. See page 10 for instructions.

SHIPPING ON YOUR OWN

Please continue on to Step 5 for further instructions on the proper method to prepare and ship your own box.

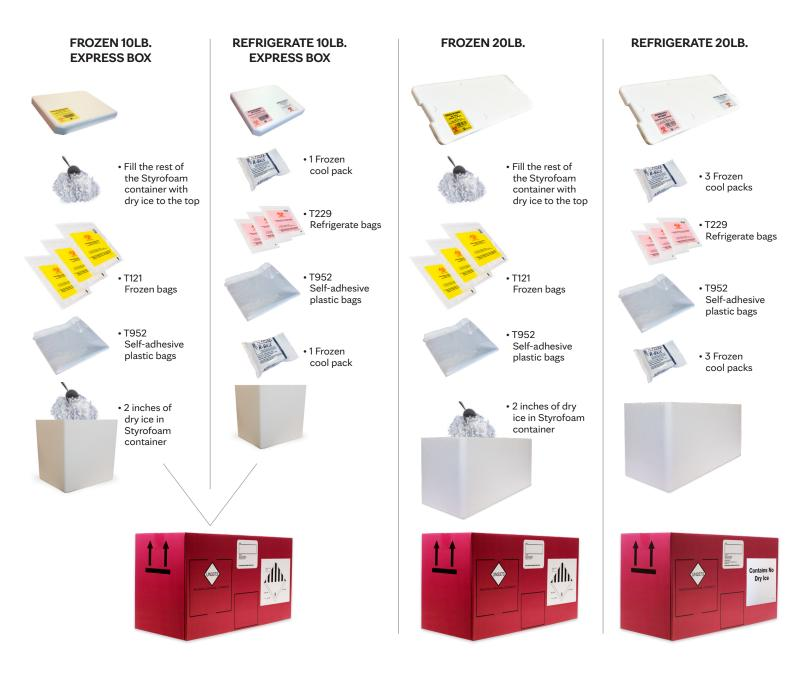
CONTACT INFORMATION

FOR ADDITIONAL INFORMATION OR ASSISTANCE REGARDING SHIPPING PROCEDURES, CONTACT THE MAYO CLINIC LABS GLOBAL LOGISTICS DEPARTMENT:

507-266-5700 | 800-533-1710 | FAX: 507-284-1790 | MCLGLOBALLOGISTICS@MAYO.EDU

STEP FIVE **PACKING YOUR BOX**

INCLUDE ITEMS BY TEMPERATURE TYPES IN THE CORRECT ORDER



*For refrigerate shipping, cool packs must be frozen for a minimum of 24 hours at a range of -10 to -20 degrees Celsius (-4 to 14 degrees Fahrenheit).

*Frozen cool packs are not acceptable for shipping samples that require a frozen shipping temperature.

PACKING YOUR BOX

INCLUDE ITEMS BY TEMPERATURE TYPES IN THE CORRECT ORDER







Self-adhesive plastic bags

• Roomtemperature cool pack





AMBIENT 5LB.





• T027 Ambient bags

• T952 Self-adhesive plastic bags



PACKING YOUR BOX

INCLUDE ITEMS BY TEMPERATURE TYPES IN THE CORRECT ORDER



• Fill the rest of the Styrofoam container with dry ice to the top

STOOL



 Container with bag

dry ice in

Styrofoam container





<u>t</u>









• Roomtemperature cool packs with pink stickers

• T027

• Room-

temperature

pink stickers

Ambient bags

cool packs with

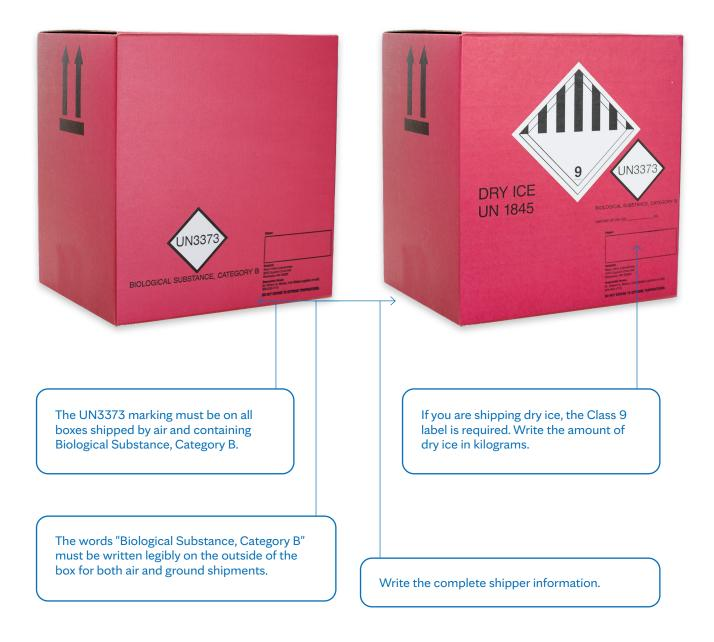




STEP SIX EXTERNAL BOX MARKINGS

CATEGORY B, NON-INFECTIOUS

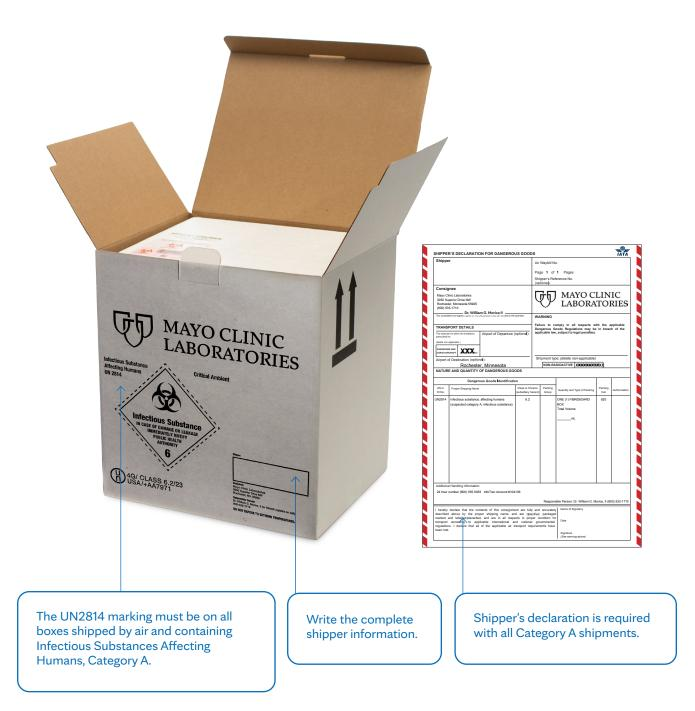
Standard use: Do not cover any pre-printed markings. Exception: If not sending as a frozen shipment, cover the Class 9 placard with the "Contains no dry ice" sticker (T684), as seen on page 9.



EXTERNAL BOX MARKINGS

CATEGORY A, INFECTIOUS

Do not cover any pre-printed markings.



STEP SEVEN **SHIPPING INFO**

FILL OUT THE SHIPPING LABEL CORRECTLY

- Include Mayo Clinic Laboratories' complete shipping address (see below).
- Shipping label must be the outermost document in pouch (must be visible at all times).
- If shipping via FedEx, utilize "Priority Overnight" service.
- If shipping via UPS, utilize "Next Day Air" service.
- Do not ship via United States Postal Service (USPS).
- If shipping on a Friday, please make sure the Saturday Delivery box is checked.
- DRY ICE REQUIREMENT (if applicable): On the shipping label and on the outside of your box, label 2.2kg for weight of dry ice. Do not seal the Styrofoam container with tape.
- Use only clear tape to seal box. Overlap the sides by 2 inches to ensure the container is sealed. Regulatory markings on box must be visible at all times.

* Shipping must be approved prior to sending to Mayo Clinic in Florida.

MAYO CLINIC LABORATORIES IN ROCHESTER SHIPPING INFO:

Mayo Clinic Laboratories Attn: Specimen Operations - Dock

3050 Superior Dr. NW

Rochester, MN 55905

Phone: 800-533-1710

MAYO CLINIC LABORATORIES IN FLORIDA SHIPPING INFO:

Mayo Clinic in Florida Vincent Stabile Building North 4461 Mellish Drive Jacksonville, FL 32224 **Phone: 904-953-2478**